Features

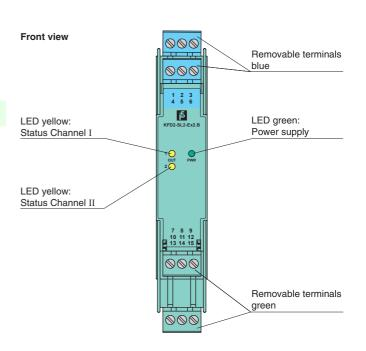
- · 2-channel isolated barrier
- 24 V DC supply (Power Rail)
- Output 45 mA at 11.7 V DC
- · Logic input, non-polarized
- Up to SIL 2 acc. to IEC 61508

Function

This isolated barrier is used for intrinsic safety applications. It supplies power to solenoids, LEDs, and audible alarms.

It is controlled by means of a logic circuit. Voltage signals in a range of 16 V DC ... 30 V DC are accepted as 1-signal. The 0-signal must be within a range of 0 V DC ... 5 V DC. The current consumption of the logic inputs is about 3 mA each.

At full load, 11.7 V at 45 mA is available for the hazardous area load.

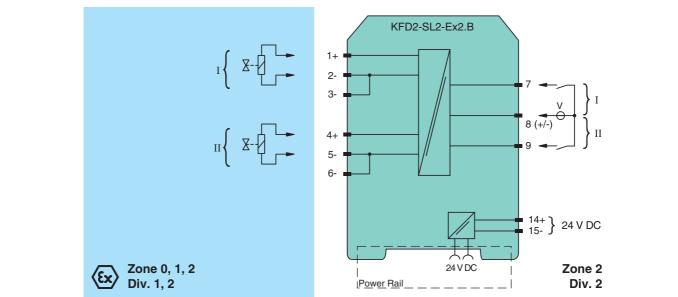


CE

Assembly

SIL 2

Connection



Refer to "General Notes Relating to Pepperl+Fuchs Product Information" Pepperl+Fuchs Group www.pepperl-fuchs.com

USA: +1 330 486 0002 pa-info@us.pepperl-fuchs.com

Germany: +49 621 776 2222 pa-info@de.pepperl-fuchs.com

Singapore: +65 6779 9091 pa-info@sg.pepperl-fuchs.com



General specifications		
Signal type		Digital Output
Functional safety related parameters		
Safety Integrity Level (SIL)		SIL 2
Supply		
Connection		Power Rail or terminals 14+, 15-
Rated voltage	U _r	20 30 V DC
Power consumption		\leq 3.3 W at 45 mA output current
Input		
Connection side		control side
Connection		terminals 7, 8, 9
Input current		approx. 3 mA at 24 V DC
Signal level		1-signal: 16 30 V DC 0-signal: 0 5 V DC
Output		
Connection side		field side
Internal resistor	Ri	272 Ω
Current	۱ _e	≤ 45 mA
Voltage	U _e	≥ 11.7 V
Open loop voltage	Us	≥24 V
Connection		terminals 1+, 2-, 3- channel 1,
-		terminals 4+, 5-, 6- channel 2
Output rated operating curren	nt	45 mA
Output signal		These values are valid for the rated operating voltages from 20 30 V DC.
Energized/De-energized dela	ay	\leq 20 ms / \leq 20 ms
Galvanic isolation		
Input/Output		reinforced insulation according to IEC/EN 61010-1, rated insulation voltage 300 $\mathrm{V}_{\mathrm{eff}}$
Input/power supply		reinforced insulation according to IEC/EN 61010-1, rated insulation voltage 300 V_{eff}
Power supply/Output		reinforced insulation according to IEC/EN 61010-1, rated insulation voltage 300 V_{eff}
Indicators/settings		
Display elements		LEDs
Labeling		space for labeling at the front
Directive conformity		
Electromagnetic compatibility		
Directive 2014/30/EU		EN 61326-1:2013 (industrial locations)
Conformity		
Electromagnetic compatibility		NE 21:2006
Degree of protection		IEC 60529:2001
Protection against electrical shock		EN 61010-1:2010
Ambient conditions		
Ambient temperature		-20 50 °C (-4 122 °F)
Mechanical specifications		
Degree of protection		IP20
Connection		screw terminals
Mass		approx. 150 g
Dimensions		20 x 119 x 115 mm (0.8 x 4.7 x 4.5 inch) , housing type B2
Mounting		on 35 mm DIN mounting rail acc. to EN 60715:2001
Data for application in con with hazardous areas	nection	
EU-Type Examination Certificate		ZELM 00 ATEX 0024
Marking		 ⟨𝔅⟩ (1)G [Ex ia Ga] C
Manung		$\begin{array}{l} & (1) & (1) & (1) & (1) & (1) \\ \hline & (1) & (1) & (1) & (1) & (1) \\ \hline & (1) & (1) & (1) & (1) \\ \hline & (1) & (1) & (1) & (1) \\ \hline & (1) & (1) & (1) & (1) \\ \hline & (1) & (1) & (1) & (1) \\ \hline & (1) & (1) & (1) & (1) \\ \hline & (1) & (1) & (1) & (1) \\ \hline & (1) & (1) & (1) & (1) \\ \hline & (1) & (1) & (1) & (1) \\ \hline & (1) & (1) & (1) & (1) \\ \hline & (1) & (1) & (1) & (1) \\ \hline & (1) & (1) & (1) & (1) \\ \hline & (1) & (1) & (1) & (1) \\ \hline & (1) & (1) & (1) & (1) \\ \hline & (1) & (1) & (1) & (1) \\ \hline & (1) & (1) & (1) & (1) \\ \hline & (1) &$
Output		Exia
Voltage	Uo	28 V
Current	I _o	110 mA
Power	Po	770 mW (linear characteristic)
Supply		
Maximum safe voltage	U _m	40 V (Attention! The rated voltage can be lower.)
Input		
Maximum safe voltage	U _m	60 V (Attention! The rated voltage can be lower.)
Collective error message		
Maximum safe voltage	U _m	40 V (Attention! The rated voltage can be lower.)
Certificate		TÜV 02 ATEX 1820 X
Marking		🐼 II 3G Ex nA IIC T4 Gc

 Refer to "General Notes Relating to Pepperl+Fuchs Product Information".

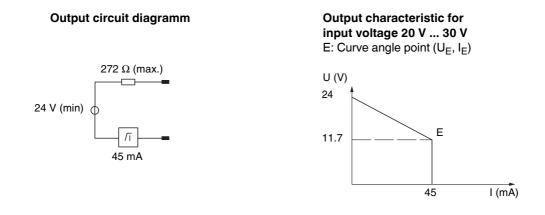
 Pepperl+Fuchs Group
 USA: +1 330 486 0002
 General General

002 Germany: +49 621 776 2222 chs.com pa-info@de.pepperl-fuchs.com Singapore: +65 6779 9091 pa-info@sg.pepperl-fuchs.com



Galvanic isolation	
Input/Output	safe electrical isolation acc. to IEC/EN 60079-11, voltage peak value 375 V
Output/power supply	safe electrical isolation acc. to IEC/EN 60079-11, voltage peak value 375 V
Directive conformity	
Directive 2014/34/EU	EN 60079-0:2012+A11:2013 , EN 60079-11:2012 , EN 60079-15:2010 , EN 60079-26:2007 , EN 50303:2000
International approvals	
IECEx approval	IECEx TUN 04.0001
Approved for	[Ex ia Ga] IIC, [Ex ia Da] IIIC, [Ex ia Ma] I
General information	
Supplementary information	Observe the certificates, declarations of conformity, instruction manuals, and manuals where applicable. For information see www.pepperl-fuchs.com.

Output characteristic



Accessories

Power feed module KFD2-EB2

The power feed module is used to supply the devices with 24 V DC via the Power Rail. The fuse-protected power feed module can supply up to 150 individual devices depending on the power consumption of the devices. Collective error messages received from the Power Rail activate a galvanically-isolated mechanical contact.

Power Rail UPR-03

The Power Rail UPR-03 is a complete unit consisting of the electrical insert and an aluminium profile rail 35 mm x 15 mm. To make electrical contact, the devices are simply engaged.

Profile Rail K-DUCT with Power Rail

The profile rail K-DUCT is an aluminum profile rail with Power Rail insert and two integral cable ducts for system and field cables. Due to this assembly no additional cable guides are necessary.



Power Rail and Profile Rail must not be fed via the device terminals of the individual devices!

